EMERGENCIES CALL 911 BUSINESS/HALL RENTAL PHONE 215-257-4028 FAX 215-257-7814 WWW.SELLERSVILLEFD.COM

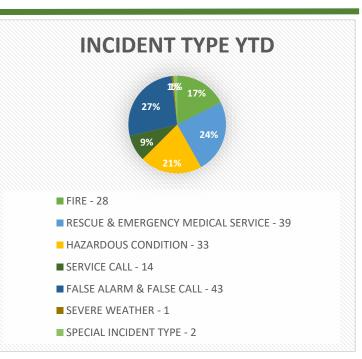


SELLERSVILLE FIRE DEPT. 2 NORTH MAIN STREET P.O. BOX 315 SELLERSVILLE, PA 18960 100% VOLUNTEER

## SELLERSVILLE FIRE DEPARTMENT MONTHLY REPORT April 2025

TOTAL OVERALL SFD RESPONSES:	<b>MONTH:</b> 46	YTD: 160						
TOTAL # OF PERSONNEL RESPONDING	321 (7.0 Average)	1343 (8.4 Average)						
TOTAL # OF MAN HOURS	139 Hours 50 Minutes	642 Hours 57 Minutes						
TOTAL TIME IN SERVICE	22 Hours 49 Minutes	70 Hours 28 Minutes						
FIRE RES	FIRE RESPONSES							
	MONTH	YTD						
TOTAL # OF RESPONSES	40	150						
OFFICER RESPONSES								
	MONTH	YTD						
TOTAL # OF RESPONSES	2	4						
FIRE POLICE RESPONSES								
	MONTH	YTD						
TOTAL # OF RESPONSES	4	6						

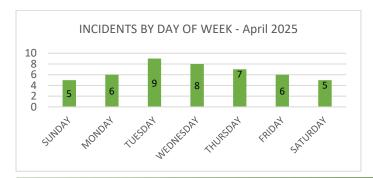


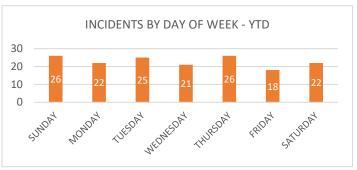


	TYPE OF ALARM BY DISPATCH								
Month	YTD		Month	YTD		Month	YTD		
	1	SPECIAL ASSIGNMENT	1	9	ENGINE ASSIST		5	RESCUE BOX	
	1	BOX ASSIGNMENT	4	6	FIRE POLICE ASSIST		7	RESCUE ASSIST	
1	5	COVER ASSIGNMENT			HIGH WATER TRUCK ASSIST	1	7	RIT	
2	4	CHIEFS PAGE / INVEST.	21	67	LOCAL BOX	2	7	TACTICAL BOX	
4	12	EMS ASSIST			MARINE RESCUE	10	29	TOWER ASSIST	

SPECIFIC PROPERTY USE								
Month Y	YTD		Month	YTD		Month	YTD	
15	61	RESIDENTIAL	8	31	HIGHWAY/ROADWAY	4	16	HEALTHCARE
4	9	MERCANTILE	2	5	ASSEMBLY/EDUCATIONAL		2	OTHER
10	24	OUTDOORS	3	12	STORAGE/WAREHOUSE			

## SFD MONTHLY REPORT April 2025 Page (2)









	RESPONSES BY MUNICIPALITY								
M	ONTH		YTD	MONTH YTD					
#	%	#	%		#	%	#	%	
10	21.7%	34	21%	SELLERSVILLE BOROUGH	1	2.2%	2	1.2%	SILVERDALE/DUBLIN BOROUGH
15	32.6%	51	31.8%	WEST ROCKHILL TWP.	1	2.2%	6	3.7%	RICHLAND TWP.
5	10.8%	14	8.7%	EAST ROCKHILL TWP.			5	3.1%	MILFORD TWP.
8	17.3%	22	13.7%	HILLTOWN TWP.					TELFORD BOROUGH
3	6.5%	16	10%	PERKASIE BOROUGH	1	2.2%	2	1.2%	OTHER BUCKS MUNICIPALITIES
2	4.3%	6	3.7%	QUAKERTOWN BOROUGH			2	1.2%	OUT OF COUNTY ASSIST

	RESPONSES BY DISTRICT								
MONTH	YTD		MONTH	YTD					
30	97	STATION 27 – SELLERSVILLE	3	9	STATION 87 – QUAKERTOWN				
6	27	STATION 26/76 – PERKASIE		4	STATION 58 - TRUMBAUERSVILLE				
3	5	STATION 23 – DUBLIN			STATION 43 - PALISADES				
2	6	STATION 59 – SILVERDALE		4	STATION 57 – MILFORD				
		STATION 60/61 - HILLTOWN		1	OTHER BUCKS COUNTY DISTRICTS				
			2	7	OUT OF COUNTY ASSIST.				

UNIT REPONSES BY UNITS							
MONTH	YTD		MONTH	YTD			
19	72	ENGINE 27	12	47	COMMAND 1		
14	45	TOWER 27	25	88	COMMAND 2		
11	54	RESCUE 27	16	60	COMMAND 3		
		SPECIAL SERVICE 27 (HWT)	2	12	UTILITY 27		
7	22	FIRE POLICE (TRAFFIC 27)		1	HAZMAT 27		

TRAINING DRILLS								
		MONTH	YTD					
April 3 – Engineers Night	TOTAL # OF DRILLS	3	13					
April 17 – SFD/PFC Meet & Greet	TOTAL # OF PERS. ATTENDING DRILLS	37 (12.3 Average Per Drill)	183 (14 Average Per Drill)					
April 24 – Vehicle Rescue	TOTAL # OF MAN HOURS	78 Hours 30 Min	475 Hours 30 Min					
•	TOTAL TIME OF DRILLS	6 Hours 30 Min	31 Hours 30 Min					

Respectfully Submitted,

Douglas P. Wilhelm